## **Partial Overlap Windings**

## Description

A partial overlap in the energy transformer assembly between the first winding and second windings to tune leakage inductance

## Benefits

- Reduces common mode noise from the ac input line
- Reduces component count and saves space on the circuit board
- Could be used in: LLC converters

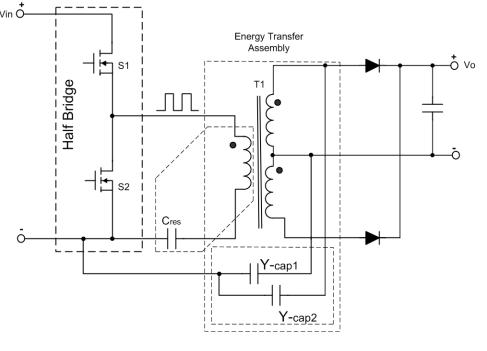


Figure 1. Example circuit diagram of an energy transfer assembly with partial overlap windings



## **Partial Overlap Windings**

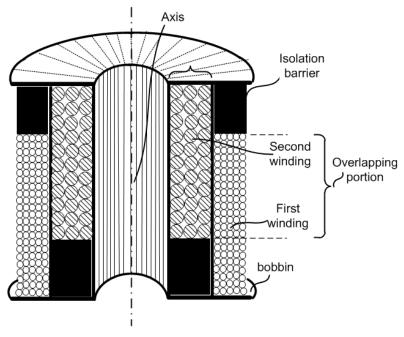


Figure 2. Energy Transfer Assembly Example 1

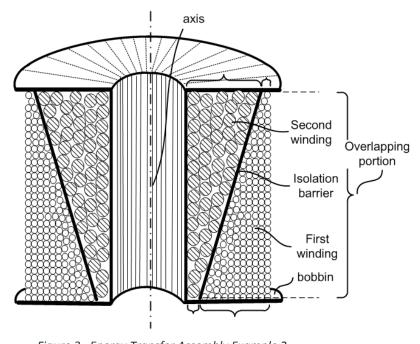


Figure 3. Energy Transfer Assembly Example 2

